Specifications

For other materials or modifications, please consult TESCOM.

OPERATING PARAMETERS

Pressure rating per criteria of ANSI/ASME B31.3

Maximum Inlet Pressure

300 psig / 20.7 bar

Outlet Pressure Ranges

0-20, 0-50, 0-100, 0-150, 0-250, or 0-300 (dome loaded only) psig 0-1.4, 0-3.4, 0-6.9, 0-10.3, 0-17.2, or 0-20.7 bar

Design Proof Pressure

150% of rated pressure

Leakage

Bubble-tight

Operating Temperature

-20°F to 165°F / -29°C to 74°C

Flow Capacity

 $C_{V} = 5.0$

MEDIA CONTACT MATERIALS

Body, Bonnet, Back-cap

316 Stainless Steel

Diaphragm

Ethylene Propylene, PTFE

Seat, Vent

PCTFE, Polyimide (Vespel®)

Seat, Main Valve

Nitrile, Buna-N 90 Durometer, E.P. 80, Perfluoroelastomer (Chemraz 75), FKM (Viton®-A)

Buna-N, Ethylene Propylene, FFKM, Perfluoroelastomer (Chemraz®), FKM (Viton®-A)

Remaining Parts

300 Series Stainless Steel, Nitronic 60

OTHER

Internal Surface Finish

20 R_a microinch / 0.63 micrometer

Connections - Inlet and Outlets

Welded female or male VCR®, tube stubs, sanitary

Connections - Gauges

High Purity Internal Connections (H.P.I.C.)

(internal style of VCR®, compatible with male swivel VCR®)

Cleaning

CGA 4.1 and ASTM G93

Weiaht

15 lbs / 6.8 kg

VCR® is a registered trademark of Cajon Co.

Gylon® is a registered trademark of Garlock, Inc.

Vespel® and Viton® are registered trademarks of E.I. du Pont de Nemours and Company.

Chemraz[®] is a registered trademark of Greentweed.



SHOWN WITH SANITARY CONNECTIONS

TESCOM DH-16 low pressure, high flow regulator is designed for applications with flows from 5-200 SCFM / 141-5663 SLPM. Its Gylon® diaphragm ensures gas purity and integrity. Welded sanitary, tubing, or VCR® connections are standard.

Applications

- Nitrogen purging
- Facility tool and equipment for air or nitrogen

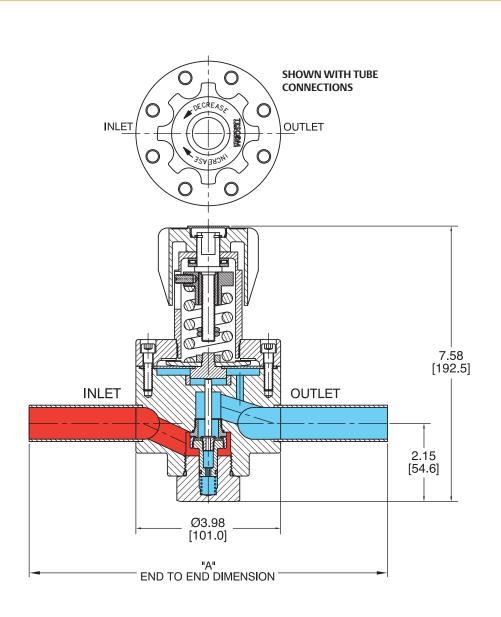
Features and Benefits

- $C_V = 5.0$ flow capacity
- Gylon® diaphragm
- · Low droop, high flow
- Five outlet pressure ranges
- Accurately regulates pressures up to 250 psig / 17.2 bar (300 psig / 20.7 bar for dome loaded)



DH-16 SERIES

DH-16 Series Regulator Drawing



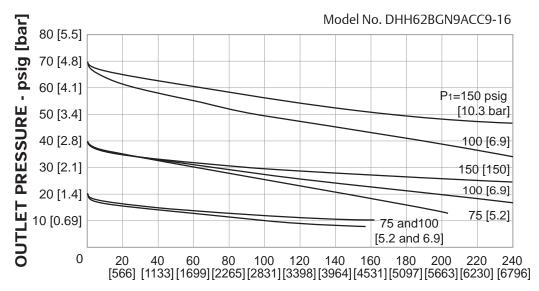
PART NO.	DIMENSION "A"
DHX6XXXXXXAAX-16.	7.25/7.13
DHX6XXXXXXBBX-16.	7.25 / 7.13
DHX6XXXXXXCCX-16.	7.25 / 7.13

PART NO.	DIMENSION "A"
DHX6XXXXXX66X-16 DHX6XXXXXX77X-16 DHX6XXXXXX88X-16	9.91 / 9.79

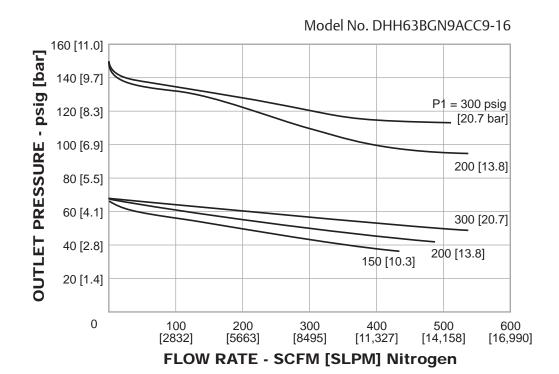
All dimensions are reference & nominal Metric [millimeter] equivalents are in brackets

DH-16 Series Regulator Flow Charts

For more information on how to read flow curves, please refer to the Flow Curves and Calculations document (debul2007x012) in the TESCOM catalog or on www.tescom.com.



FLOW RATE - SCFM [SLPM] Nitrogen



DH-16 SERIES

DH-16 Series Regulator Part Number Selector

Repair Kits, Accessories & Modifications may be available for this product. Please contact TESCOM for more information.

Exam _l	ole for selec H	ting a part 6	number:	В	G	N	9	Α	C C 9	-16
BASIC SERIES	LOAD TYPE	BODY, BONNET, AND BACK-CAP MATERIAL	OUTLET PRESSURE	O-RING AND VALVE SEAT MATERIAL	DIAPHRAGM MATERIAL	VENT SEAT MATERIAL		GAUGE PORT CONFIGURATION	INLET, OUTLET, AND GAUGE PORTS	MOD
DH	D – Dome Load H – Spring Load, (Handknob) W – Spring Load, (Wrench)	6 – 316 Stainless Steel	0 – 0-20 psig 0-1.4 bar 1 – 0-50 psig 0-3.4 bar 2 – 0-100 psig 0-6.9 bar 3 – 0-150 psig 0-10.3 bar 5 – 0-250 psig 0-17.2 bar D – 0-300 psig 0-20.7 bar (Dome load only)	B – Nitrile, Buna-N (O-Ring) Nitrile, Buna-N 90 Durometer (valve seat) E – E.P. (O-Ring) E.P. 80 (valve seat) M – Chemraz*** (O-Ring) Chemraz 75*** (valve seat) V – FKM (Viton*-A) (O-Ring) FKM (Viton*-A) (valve seat)	E – E.P./ Nylon Reinforced G – PTFE	C – PCTFE V – Polyimide (Vespel®) P – Peek N – Non- venting	C – CCL P – Panel Mount 9 – None	, ,	A -1/2" Sanitary¹ B - 3/4" Sanitary² C -1" Sanitary D - 1 1/2" Sanitary F - 1/4" NPTF (gauge only) M - 1/2" FVCR¹ N - 3/4" FVCR² P - 1" FVCR R - 1/2" MVCR¹ S - 3/4" MVCR² T - 1" MVCR Y - 1/4" HPIC (gauge only) 6 - 1/2" Tube¹ 7 - 3/4" Tube² 8 - 1" Tube W - 1 1/2" Tube 9 - None	

^{**} FFKM, Perfluoroelastomer (Chemraz®)